
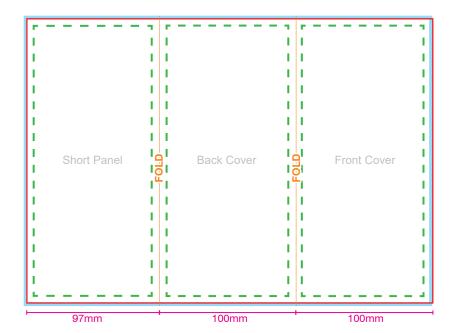


A4 6PP TRIFOLD BROCHURE (DIGITAL PRINT)





BLEED AREA

2mm

size.

Extend backgrounds and images that need to go right to the edges past the trim line and to the edge of the bleed area.

TRIM LINE

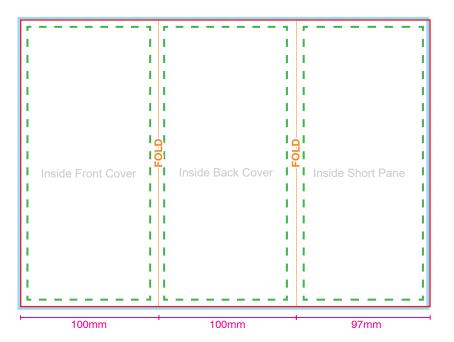
Finished size of the flyer
This is where the flyer/poster
will be trimmed to the finished

SAFE AREA

Minimum 5mm margins Keep all text and logos etc. inside this area to make sure nothing important gets cut off.

■ Use CMYK colour profile only

■ Do not use PMS/Spot colours



If photos are used as part of the design, they need	
to be in high resolution, minimum 300dpi	
Overprints must be turned off	
2 mm bleed	
Minimum 5 mm margins on all edges and from fold	
lines	
Black text to only be 100%K	
Solid black backgrounds recommended to be a mix	

of C30/M20/Y20/K100 for a rich black

□ Fonts should be converted to curves
 □ Do not include colour profiles
 □ Registration marks, keylines, dielines and other non-printing items must be removed
 □ Crop marks, if required, are to be positioned outside bleed area
 □ Supply as single pages - do not use facing pages
 □ Flatten transparencies

☐ Supply as a PDF file including the bleed

PRINT READY files must be supplied to the above specifications. If the file does not meet the specifications a fee will be charged to make the file print ready.